

VOLLEYBALL

The Official Special Olympics Sports Rules for Volleyball shall govern all Special Olympics competitions. As an international sports program, Special Olympics has created these rules based upon Federation Internationale de Volleyball (FIVB) Rules for volleyball found at http://www.fivb.org/. FIVB or National Governing Body (NGB) rules shall be employed except when they are in conflict with the Official Special Olympics Sports Rules for Volleyball or Article I. In such cases, the Official Special Olympics Sports Rules for Volleyball shall apply.

SECTION A — OFFICIAL EVENTS

The following is a list of official events available in Special Olympics.

The range of events is intended to offer competition opportunities for athletes of all abilities. Programs may determine the events offered and, if required, guidelines for the management of those events. Coaches are responsible for providing training and event selection appropriate to each athlete's skill and interest.

- 1. Volleyball Juggle
- Volleyball Pass
- 3. Volleyball Toss and Hit
- 4. Individual Skills Competition
- 5. Team Skills Volleyball
- 6. Team Competition
- 7. Unified Sports® Team Competition
- 8. Modified Team Competition

SECTION B — COURT AND EQUIPMENT

- 1. The service line may be moved closer to the net, but no closer than 4.5 meters (14 feet, 9 inches). Note: There will be no modifications for Special Olympics World Games.
- 2. Height of the net:
 - a. Men's and coed competition 2.43 meters (7 feet, 11 5/8 inches)
 - b. Women's competition 2.24 meters (7 feet, 4 1/8 inches)
 - c. Unified Sports competition 2.43 meters (7feet, 11 5/8 inches) for men and coed and 2.24 meters (7 feet, 4 1/8 inches) for women
- 3. A lighter weight, leather, modified volleyball may be used. The size of the ball should be no larger than 81 centimeters (32 inches) in circumference and weigh no more than 226 grams (8 ounces). It should be as close as possible to the regulation-size volleyball. The specified standard ball only will be used in Special Olympics World Games.
- 4. Official Court Dimensions: 18 meters by 9 meters, surrounded by a free zone of a minimum of 3-meters wide on all sides. For Special Olympics World Games, the free zone shall measure a minimum of 5 meters from sidelines and 8 meters from end lines.



SECTION C — RULES OF COMPETITION

- 1. Team Competition
 - a. Divisioning
 - Prior to competition, the head coach must submit the scores from the four Volleyball Skills
 Assessment Tests (VSAT), i.e., serve, forearm pass, spike and bump-set, for each player on
 his/her roster. (These tests are for player/team assessment only and are not competition
 events for medals and ribbons. Information regarding the VSAT follows in Section D).
 - 2) The head coach also must identify his/her six best players in terms of their on-court playing ability by placing a star next to their names on the roster.
 - 3) A "team score" shall then be determined by adding the top eight players' VSAT scores and then dividing that total by eight.
 - 4) Teams are initially grouped in divisions according to the VSAT team score.
 - A classification process shall then be conducted as a means of finalizing the divisioning process. Suggestions for this process include, but are not limited to:
 - a) Playing classification rounds where teams will play one or more games, with each game lasting at least five minutes or 10 points, whichever comes first. Each team will be required to play all team members.
 - b) Playing "pool play" rounds to establish divisions.
 - c) Tournament Directors are encouraged to require that all players on a roster participate during the divisioning round for a minimum time or points as established by the tournament committee.

Libero Player

a. Any team has the option to designate no more than one Libero player on its roster for each set. There are special rules if the Libero player is injured and cannot continue. The Libero player's number must be placed on the lineup sheet for each set of each match, in addition to the numbers for the starting six players. The Libero player must wear a uniform of a different and contrasting color and/or design than that of the rest of the team in order to be easily recognized on the court. Contrasting with FIVB Rules, for Special Olympics' purposes, teams have the option of changing the Libero player from set to set.

Libero playing actions: The Libero is allowed to replace any player in a back-row position, except in Unified Sports competition when an athlete may only replace an athlete and a partner replace a partner. He/she is restricted to perform as a back-row player and is not allowed to complete an attack hit from anywhere (including playing court and free zone) if at the moment of the contact, the ball is entirely higher than the top of the net. A player may not complete an attack hit from higher than the top of the net if the ball is coming from an overhead finger pass by a Libero in his/her front zone. The ball may be freely attacked if the Libero makes the same action from behind the front zone.

Libero Replacements: When the Libero replaces a player in the back zone, it is not counted as a substitution. Libero replacements are unlimited. Only the players whom he/she replaced may replace the Libero. Replacements may take place at the start of the game after the second referee has checked the lineup or while the ball is out of play, before the first referee blows the whistle for service.

- b. Competition Adaptations (from FIVB Rules)
 - 1) A time limit of 30 minutes may be set for each game (if time is limited).
 - 2) Multiple substitutions will be allowed as follows (except for the Libero player):
 - a) Unlimited individual entries by a substitute within the team's allowable 12 substitutions



- b) Maximum 12 team substitutions per set.
- c) Unlimited number of players may substitute into a single position.
- d) A player in the starting lineup may start a set and re-enter, but only in the same position in which he started the set. Likewise, a substitute who has left the set may re-enter, but only in the position he/she had just previously played.

Bench Coaching

- a) A coach is permitted to get up from the bench and move around as long as the coach is not affecting the progress of the game. Coaching from behind the end line is prohibited.
- A coach is permitted to assist the athlete to move in position for substitutions.
- 4) For violations, a verbal warning is issued first. The second warning is a red card, which results in expulsion from the game.
- 5) Rally Scoring shall be used.

c. Basic Ground Rules

1) Players

- a) All matches shall start with six players. In competitions other than Special Olympics World Games, in the event of injury during a match whereby a team has been reduced to five players, a team may continue tournament competition. At no time can play continue with less than five players.
- b) Unified Sports teams must be composed of three athletes and three partners. In extenuating circumstances, a Tournament Director may allow more athletes than partners if he/she deems that it is still in the spirit of Unified Sports.
- c) The team roster, including substitutes, may not exceed 12 players.

2) Service

- a) The first server of each set is the right back player. Thereafter, the right front player rotates to the right back position. The team receiving first service shall rotate upon the first side out.
- b) A team continues to serve until it commits a violation or the set ends.
- c) The service alternates when there is a violation by the serving team. The ball is awarded to the opponent who shall rotate clockwise one position.
- d) The winner of the coin toss may choose either to serve, receive or select a specific side of the court. If a deciding third or fifth game is necessary, a coin toss shall again be conducted with the same options.
- e) Serve shall be from the serving area. Stepping on or over the line when the ball is contacted shall constitute a violation.
- f) The server must contact the ball within eight seconds after the first referee's whistle for service.

3) Play

- a) The ball may be hit with any part of the body.
- b) A player shall not play the ball twice in succession, except in blocking. This is not to be confused with allowable multiple contacts in one attempt to play the ball, as provided in Rules 10 and 15 of the FIVB Rules.
- A team shall not play the ball more than three times before it crosses the net. (A touch on a block does not count as one of the three hits).



VOLLEYBALL

- d) Touching the net or crossing completely over the center line with any part of the body will constitute a violation. Incidental net contact by a player's hair and insignificant contact by a player not involved in the action of playing the ball are exceptions to this rule and are not deemed a violation.
- e) Any ball hitting the ceiling will be considered playable by the team causing such contact, unless the ball crosses the plane of the net.
- f) Any ball hitting the side or back walls is considered out.
- g) Any ball landing on the line is considered good.
- Return of service may occur by any legal hit. (A forearm pass is highly recommended in order to return a hard hit serve legally).

4) Substitution/Replacement

- Players shall substitute by position as per the adapted FIVB Rules (except when using the Libero player).
- Libero replacement: athletes can replace athletes only and partners can replace partners only.

5) Scoring

- a) A match is won by the team that wins the best of three or five sets. A playoff set is considered a match, and only one set to either 15 or 25 points will be played. A one-set match is won by the team that scores 15 (or 25) or more points with a two-point advantage. Teams change sides when one team has scored eight points if playing to 15. Switch at 13 if playing to 25. In the case of a 1–1 or 2–2 set tie, the deciding set (third or fifth) is played as a tie breaker with rally point scoring procedures to 15 points and no point cap. Teams change sides when one team has scored eight points.
- b) A set is won by the team which first scores 25 points with a minimum lead of two points (except the deciding third or fifth game). In the case of a 24–24 tie, play is continued until a two-point lead is achieved. In predetermined three-set matches, when all three sets count as a win or loss, the third set is not considered a deciding set and will be played to 25 points.
- c) If a team fails to serve properly, return the ball or commits any other fault, the opponent wins the rally and scores a point. When the serving team wins a rally, it scores a point and continues to serve. If the receiving team wins the rally, it scores a point and gains the right to serve.
- d) A served ball touching the net and continuing over the net shall remain in play, and the receiving team has three plays to return the ball to the opponents.
- e) FIVB International Scoring System (based on matches won, sets won and point ratio) will be used to handle all ties during competition.

6) Referees

- Referees shall have full authority to interpret the rules. For further questions, the Competition Management Team shall be consulted.
- b) Ball handling will be called in accordance with the ability level of the athletes.
- c) There shall be at least two line judges who shall be positioned on opposite corners in the left, rear corner of each court. Each line judge shall have responsibility to judge whether a ball is in or out for their assigned end and sidelines, as well as appropriate touch calls as instructed by the first referee. In some competitions, a four-line judge system may be utilized. In this case, two line judges will be assigned the end lines; and two line judges will be assigned the sidelines.



2. Unified Sports Team Competition

- a. The roster shall contain a proportionate number of athletes and partners.
- b. During competition, the lineup shall never exceed three athletes and three partners at any time. Failure to adhere to the required ratio results in a forfeit.
- Each team shall have an adult, non-playing coach responsible for the lineup and conduct of the team during competition.
- d. The serving order and positions on the court, at service, shall be an alternation of athletes and partners.
- e. Once a server has scored three consecutive points, the team shall rotate to the next server.

Modified Team Competition

Divisioning

- Prior to the competition, the head coach must submit the scores from the three Individual Skills Competition events, i.e., overhead passing, serving and passing (not the VSAT), for each player on his/her roster.
- The head coach also must identify his/her six best players in terms of their on-court playing ability by placing a star next to their names on the roster.
- A "team score" shall be determined by adding the top eight players' scores and then dividing that total by eight.
- Teams are initially grouped in divisions according to the Individual Skills Competition team scores.
- A classification round of games shall then be conducted as a means of finalizing the divisioning process.
 - a) In the classification round, teams will play one or more games with each game a minimum of five minutes or 10 points, whichever comes first.
 - b) Each team will be required to play all team members.

b. Competition Adaptations

- 1) The court is modified to 7.62 meters (25 feet) wide by 15.24 meters (50 feet) long.
- 2) The net may not be lower than 2.24 meters (7 feet, 4 1/8 inches).
- A lighter weight, leather, modified volleyball must be used. The size of the ball should be no larger than 81 centimeters (32 inches) in circumference and weigh no more than 226 grams (8 ounces).
- 4) A three-point or five-point serving rule will be used. Once one player has scored three or five points, there will be an automatic side out (rotation).
- 5) Antennas will still be placed above the sideline on the net.
- c. Basic Ground Rules same as for Team Competition above.

4. Individual Skills Competition

- a. Individual Skills Competition is not designed for athletes who can already play the game.
- Three events comprise the Individual Skills Competition: overhead passing (volleying), serving and passing (forearm passing).
- The athlete's final score is determined by adding together the scores achieved in each of these three events.
- d. Each event is diagrammed with the suggested number and placement of volunteers who will administer them. It is also suggested that the same tosser remain at an event throughout the competition so that consistency is provided.



VOLLEYBALL

Individual Skills Competition Event #1: Overhead Passing (Volleying)

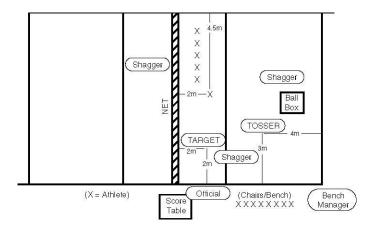


Diagram terms:

Athlete

Official

Target

Shagger

Tosser

Score Table

Bench Manager

Chairs/Bench

Ball

Box

Net

1) Purpose

To measure an athlete's ability to overhead pass (volley) the ball with consistency and at a height that could be spiked.

2) Equipment

Use a regulation-size court that is 18 meters (59 feet) long and 9 meters (29 feet, 6 inches) wide, four volleyballs (modified ball permissible), net height at 2.24 meters (7 feet, 4 1/8 inches) for women and 2.43 meters (7 feet, 11 5/8 inches) for men, standards, antennae and ball box.

3) Description

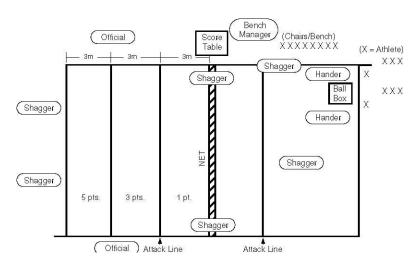
Player is given 10 attempts from the center front position that is 2 meters (6 feet, 6 3/4 inches) from the net and 4.5 meters (14 feet, 9 inches) from the sideline. The player receives 10, two-handed, underhand-tossed balls from the tosser who is positioned in his/her backcourt, 4 meters (13 feet, 1 1/2 inches) from the baseline and 3 meters (9 feet, 10 inches) from the sideline in the left back position. The player sets the tossed ball toward a target (a person who has his/her hands above the head and who is standing 2 meters from the net and 2 meters from the sideline in the left front position). Tosses that are not high enough for the athlete to set are repeated. The goal is for the peak of the arc of each set ball to be above net height.

4) Scoring

The peak of the arc of each set ball toward the target is measured. The athlete will receive one point for volleying/setting the ball 1 meter (3 feet, 3 1/3 inches) above his/her head height and three points for volleying/setting the ball above net height. The following result in zero points: illegal contact, balls which go lower than head high and balls which go over the net or outside the court. The athlete's final score is determined by adding together the points awarded for each of the 10 attempts. (It is suggested that the official stand on a chair to evaluate the height of each set).



Individual Skills Competition Event #2: Serving



(Volleyball Shaggers roll balls back to Shaggers at ball box)

Diagram terms:

Athlete

Official

Shagger

Score Table

Bench Manager

Chairs/Bench

Ball

Box

Net

Attack Line

Hander

Volleyball shaggers roll balls back to shaggers at ball box

1) Purpose

To measure the athlete's ability to serve the volleyball over the net and into the opponent's court.

2) Equipment

Use a regulation-size court that is 18 meters (59 feet) long and 9 meters (29 feet, 6inches) wide, five volleyballs (modified ball permissible), net, standards, antennae, measuring tape, floor tape or chalk and ball box.

3) Description

The athlete stands 1.5 meters inside the end line and serves 10 volleyballs, one at a time, into the opponent's court.

4) Scoring

The court is divided into three equal areas of 3 meters in width. Each of these areas is assigned a different point value. The athlete's score is the cumulative point total of the 10 serves. A ball which lands on the line is assigned to the area with the highest point value.



VOLLEYBALL

Individual Skills Competition Event #3: Passing (Forearm Passing)

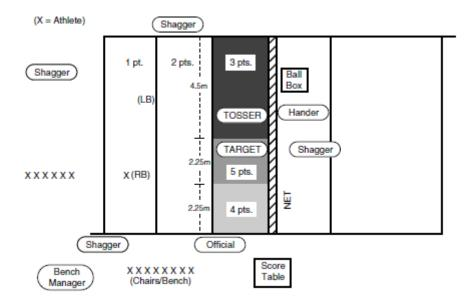


Diagram terms:

Athlete

Official

Target

Score Table

Shagger

Tosser

Hander

Bench Manager

Chairs/Bench

Ball

Box

Net

LB (left back)

RB (right back)

1) Purpose

To measure the athlete's passing accuracy, height and consistency using the forearm pass technique.

2) Equipment

Use a regulation-size volleyball court that is 18 meters (59 feet) long and 9 meters (29 feet, 6 inches) wide, five volleyballs (modified ball permissible), net, standards, measuring tape, marking tape and ball box.

3) Description

The athlete stands at the right back position, 3 meters [9'10"] from the right sideline and 1 meter [3'3 1/3"] from the baseline. A ball is thrown, using a two-hand, overhead toss by a coach/official who is standing on the same side of the net in the center front position, 2 meters (6 feet, 6 3/4 inches) from the net. The athlete receives the toss and passes the ball toward a



target (a person who has his/her hands above the head and who is standing on the same side, 2 meters away from the net, and 4 meters [13 feet, 1 1/2 inches] from the sideline away from the tosser). Target areas of varying point values are marked on the front court. The event is repeated with the athlete at the left back position, 3 meters from the left sideline and 1 meter from the baseline.

4) Scoring

The athlete must pass the ball so that the peak of the arc is at least net height in order to receive maximum points. A ball which lands on the line is assigned to the area with the higher point value. A ball which is passed below net height will receive only one point, regardless of where it lands. The athlete's final score is determined by adding together the points scored from his/her five attempts at both the right back and the left back positions. It is suggested that the official stand on a chair to evaluate the height of each pass.

Volleyball Juggle

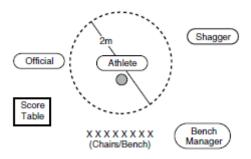


Diagram terms:

Athlete

Official

Shagger

Bench Manager

Score Table

Chairs/Bench

a. Equipment

- Plastic playground ball that is 60 centimeters (24 inches) in circumference or a leather, modified volleyball 81 centimeters (32 inches) in circumference and no more that 8 ounces in weight is permissible.
- 2) Stopwatch
- 3) Measuring tape
- 4) Floor tape or chalk
- 5) Whistle
- b. Set-up: mark a circle with a 2-meter (6 feet, 6 3/4 inches) diameter on the floor.



VOLLEYBALL

c. Rules

- 1) Athlete starts by standing or sitting in the middle of the circle and holding a ball.
- 2) Athlete begins juggling at the sound of the whistle.
- 3) Athlete may use only hands and arms to juggle the ball.
- 4) Athlete tries to keep the ball from falling to the ground.
- 5) There will be a maximum time limit of 60 seconds.
- 6) The event ends when the athlete catches the ball, when the ball touches the ground or when 60 seconds is reached.

d. Scoring

- 1) Count the number of times the athlete hits the ball into the air.
- 2) Athlete is awarded one point every time the ball is hit into the air.
- 3) Athlete receives five bonus points for keeping the ball in the air for the full 60 seconds.
- 4) Athlete's final score is the number of hits in 60 seconds plus bonus points.

6. Volleyball Pass

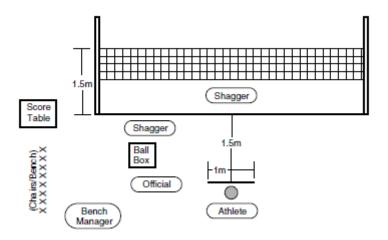


Diagram terms:

Athlete

Official

Shagger

Bench Manager

Score Table

Chairs/bench

Ball

Box

a. Equipment

- Plastic playground ball that is 60 centimeters (1 foot, 11 3/4 inches) in circumference or a leather, modified volleyball 81 centimeters (32 inches) in circumference and no more that 8 ounces in weight is permissible.
- 2) Net and standards



- 3) Measuring tape
- 4) Floor tape or chalk
- 5) Whistle

b. Set-up

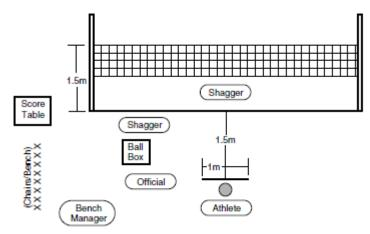
- 1) Set the net at a height of 1.5 meters (4 feet, 11 inches).
- 2) Mark a throwing line which is 1 meter (3 feet, 3 1/3 inches) long, parallel to the net, and 1.5 meters (4 feet, 11 inches) away from the net.

c. Rules

- 1) Athlete starts in sitting or standing position behind the throwing line.
- Athlete attempts to throw the ball over the net.
- 3) Athlete may throw the ball with one or two hands.
- 4) Athlete is given five attempts to throw the ball over the net.
- d. Scoring: one point is awarded for each successful ball thrown over the net.

7. Volleyball Toss and Hit

Diagram terms: Athlete Official Shagger Bench Manager Score Table Chairs/Bench Ball Box



a. Equipment

- Five plastic playground balls that are 60 centimeters (24 inches) in circumference or leather, modified volleyballs 81 centimeters (32 inches) in circumference and no more that 8 ounces in weight are permissible.
- 2) Net and standards
- 3) Measuring tape
- 4) Floor tape or chalk

\(\)

VOLLEYBALL

- 5) Whistle
- b. Set-up
 - 1) Set the net at a height of 1.5 meters (4 feet, 11 inches).
 - 2) Mark a throwing line which is 1 meter (3 feet, 3 1/3 inches) long, parallel to the net, and 1.5 meters (4 feet, 11 inches) away from the net.
- c. Rules
 - 1) Athlete sits or stands behind the throwing line.
 - 2) Athlete attempts to hit five balls, one at a time, over the net.
 - 3) Athlete may hit the ball with one or two hands.
 - 4) Athlete has two attempts to hit each ball over the net.
- d. Scoring: one point is awarded for each successful ball hit over the net.
- 8. Team Skills Volleyball

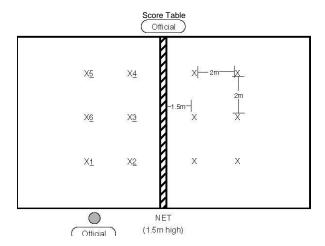


Diagram terms:

Official

Net

High

Score Table

- a. Equipment
 - 1) Two regulation volleyballs or leather, modified volleyballs, 81 centimeters (32 inches) in circumference and 8 ounces in weight per team.
 - 2) Use a regulation-size volleyball court that is 18 meters (59 feet) long and 9 meters (29 feet, 6 inches) wide
 - 3) Volleyball standards and net set at 1.5 meters (4 feet, 11 inches) high
 - 4) Measuring tape
 - 5) Floor tape or chalk
 - 6) Whistle



b. Set-up

- 1) Mark six positions on the court as shown in the diagram. Players should be positioned 2 meters (6 feet, 6 3/4 inches) apart. The front-line players shall be 1.5 meters (4 feet, 11 inches) from the net. The back-line players shall be 2 meters from the front line players.
- 2) Teams should submit a roster prior to the start of the game.
- Team members should wear numbered uniforms or shirts.

c. Rules

- 1) Two, six-member teams shall be positioned across the net from each other.
- 2) A game is composed of six rounds. Players will be given one opportunity at each of the six positions during the game. In order to win the match, a team must win two of three games. The Event Director has the authority to alter the number of games played.
- 3) The official shall hand the ball to the player in position #1. At the sound of the official's whistle, the game will begin.
- 4) The player in position #1 must use a set to pass the ball to the player at position #2. The player in position #2 then attempts to hit the ball over the net into the opponent's court.
- 5) The opposing team can attempt to return the ball over the net. The serving team may not return this ball.
- 6) If the opposing team fails to hit the ball over the net or inbounds, it will not be penalized any points.
- 7) The official hands the ball to the player in position #6. This player hits the ball using an overhead pass (volley) to the player at position #3. The player in position #3 attempts to hit the ball over the net and into the opponent's court.
- 8) Following this play, the official hands the ball to the player in position #5. Using an overhand pass (volley), the player in position #5 hits the ball to the player in position #4, who then attempts to hit it over the net.
- 9) After players in positions #1, #6 and #5 have completed their turns, the round is completed.
- 10) The opposing team now begins its round which finishes once the players in positions #1, #6 and #5 have completed their turns.
- 11) When beginning each round, a team's players shall rotate in serving order (clockwise) to the next position.

Player at position #1 goes to position #6.

Player at position #6 goes to position #5.

Player at position #5 goes to position #4.

Player at position #4 goes to position #3.

Player at position #3 goes to position #2.

And player at position #2 moves to position #1.

- 12) Play continues until players have been stationed at each of the six positions.
- 13) Substitutes are allowed to enter the game only after a round has been completed.
- 14) Coaches must remain on the sidelines, 4 meters (13 feet, 1 1/2 inches) to the side of the players in position #1 and #5. Verbal or signed instructions presented by coaches are permissible. Athletes who are deaf may receive assistance in positioning.

<u></u>

VOLLEYBALL

d. Scoring

- 1) The serving team receives one point each time the following occurs:
 - a) the ball is successfully set from the back line player to the appropriate front line player.
 - b) the front line player hits the ball.
 - c) the front line player hits the ball over the net and inbounds.
- 2) The defensive team receives one point if it successfully returns the ball inbounds and in no more than two attempts.
- 3) The maximum point total a team can receive for a regulation six-round game is 72 points.
- 4) In order to win a game, a team must win by two points. Additional rounds are conducted until this margin of victory is achieved.

SECTION D — VOLLEYBALL SKILLS ASSESSMENT TESTS (VSAT)

1. VSAR- Serve

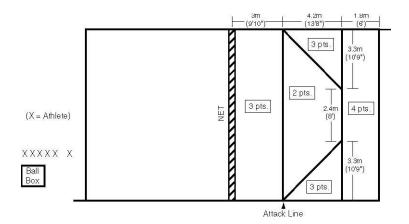


Diagram terms:

Athlete

Net

Attack Line

Pts. (points)

Ball Box

SET-UP

Use a regulation-size court that is 18 meters (59 feet) long and 9 meters (29 feet, 6 inches) wide, 10 volleyballs, net height of 2.24 meters (7 feet, 4 1/8 inches) for women and 2.43 meters (7 feet, 11 5/8 inch) for men, standards, antennae, measuring tape, tape and ball box.

TEST

Athlete is given 10 attempts from the service area.

Athlete may serve overhead or underhand.

Taped or chalk lines mark the court outlining the target areas which value from two to four points.



SCORING

Balls hitting on a line score the higher point value.

Balls contacting the net, antennae, or landing out-of-bounds receive no points.

The athlete's final score is determined by adding together the points awarded for each of the 10 attempts.

STAGING

Volunteers administer the test and are not to interfere with any athlete who is performing the test.

Volunteer "A" will instruct the group doing this particular test while Volunteer "B" demonstrates the actual test. Volunteer "C" will toss a volleyball to the athlete who will perform. Volunteers will retrieve the volleyballs after they land and will roll them to a volunteer who is standing near the ball box. When the athlete is finished, Volunteer "A" will give the score to Volunteer "D" who is the scorekeeper. Each volunteer is to administer the test and manage the area only.

2. VSAR- Forearm Pass

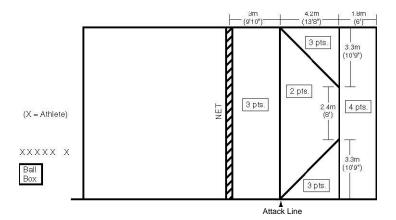


Diagram terms:

Athlete Target Tosser Net Attack Line Pts. (points) Ball Box RB (right back) LB (left back)

SET-UP

Use a regulation-size court that is 18 meters (59 feet) long and 9 meters (29 feet, 6 inches) wide, five volleyballs, net height of 2.24 meters (7 feet, 4 1/8 inches) for women and 2.43 meters (7 feet, 11 5/8 inches) for men, standards, antennae, measuring tape, floor tape or chalk and ball box.

TEST

Athlete receives 10, two-handed, overhead-tossed balls from the tosser who is positioned across the net at the attack line, 4.5 meters (14 feet, 9 inches) from either sideline. Athlete is given five attempts from the right back position, 3 meters (9 feet, 10 inches) from the right sideline and 1 meter (3 feet, 3 1/3 inches) from the baseline and five attempts from the left back position, 3 meters from the left sideline and 1 meter from the baseline. Poor tosses are repeated. Athlete passes the tossed ball toward a target, a person who has his/her arms above the head and who is standing on the same side of and 2 meters (6 feet, 6 3/4 inches) away from the net and 2 meters from the sideline. Target areas have



VOLLEYBALL

values from one to five points. The peak of the arc of each passed ball must be above the height of the net.

SCORING

The following result in zero points: illegal contact, balls which are passed below net height and balls which land beyond the centerline. A ball hitting the line between point values will be given the higher point value. The athlete's final score is determined by adding together the points awarded for each of the 10 attempts.

STAGING

Volunteers administer the test and are not to interfere with any athlete who is performing the test. Volunteer "A" will instruct the group doing this particular test while Volunteer "B" demonstrates the actual test. Volunteer "C" will toss a volleyball to the athlete who will perform. Volunteers will retrieve the volleyballs after they land and will roll them to a volunteer who is standing near the ball box. When the athlete is finished, Volunteer "A" will give the score to Volunteer "D" who is the scorekeeper. Each volunteer is to administer the test and manage the area only.

3. VSAT-Spike

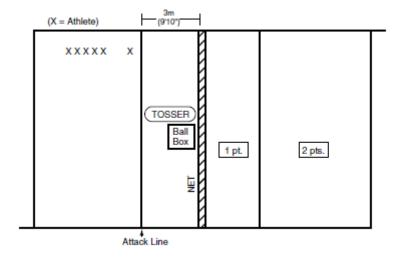


Diagram terms:

Athlete

Tosser

Net

Attack Line

Ball Box

Pts. (points)

SET-UP

Use a regulation-size court that is 18 meters (59 feet) long and 9 meters (29 feet, 6 inches) wide, five volleyballs, net height of 2.24 meters (7 feet, 4 1/8 inches) for women and 2.43 meters (7 feet, 11 5/8 inches) for men, standards, antennae, measuring tape, floor tape or chalk and ball box.



TEST

A tosser will toss the ball in front of the athlete and 2 meters (6 feet, 6 3/4 inches) above the net. Tosses that are not at the proper height are repeated. The athlete stands in the court, 3.05–4.57 meters (10–15 feet) from the net, makes a spiking approach and spikes the ball over the net within the boundaries of the opponent's front court. Each athlete receives 10 attempts.

SCORING

The athlete receives two points for each spike that lands beyond the attack line in the backcourt and one point for each spike that lands between the net and the attack line within the opponent's court. A tip (dink) or half-speed shot is not recorded as a spike. The athlete's final score shall be the total of all 10 attempts.

STAGING

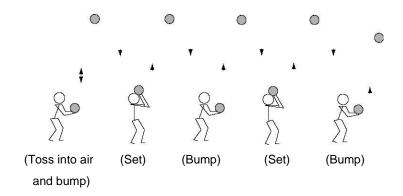
Volunteers administer the test and are not to interfere with any athlete who is performing the test. Volunteer "A" will instruct the group doing this particular test while Volunteer "B" demonstrates the actual test. Volunteer "C" will toss a volleyball to the athlete who will perform. Volunteers will retrieve the volleyballs after they land and will roll them to a volunteer who is standing near the ball box. When the athlete is finished, Volunteer "A" will give the score to Volunteer "D" who is the scorekeeper. Each volunteer is to administer the test and manage the area only.

4. VSAT- Bump-set

Diagram terms:

Toss into air and bump

Set



SET-UP

Use half of a volleyball court, a net with a minimum height of 2.24 meters (7 feet, 4 1/8 inches) and three volleyballs.

TEST

Athlete alternately bumps (forearm passes) and sets the ball to himself/herself without stopping.

Athlete first tosses the ball into the air and then bumps the volleyball.

Athlete then must move under the ball to set-bump-set-bump-set, etc.

Athlete must stay within the half-court lines.



VOLLEYBALL

SCORING

Athlete is given four trials to gain his/her best score.

The maximum score is 50 (25 bumps and 25 sets).

Each legal hit is counted as one point, as long as the ball goes above the height of the net.

A particular trial is finished when the athlete sets or bumps the ball twice in a row, illegally hits the ball, goes out of the court to play the ball or reaches a score of 50.

STAGING

Volunteers administer the test and are not to interfere with any athlete who is performing the test. Volunteer "A" will instruct the group doing this particular test while Volunteer "B" demonstrates the actual test. Volunteer "A" will hand a volleyball to the athlete who will perform the skill. Other volunteers will retrieve the volleyballs after they go out of bounds. When the player is finished, Volunteer "A" will give the score to Volunteer "C" who is the scorekeeper. Each volunteer is to administer the test and manage the area only.